Module II. Technical

Photo-video concept course

Topic 1. Photography

Activity T1.L4.1. Composition as a necessity



Co-funded by the Erasmus+ Programme of the European Union







Workshop

Tools









Composition and Lighting, how to integrate them?




YOU MUST DECIDE THE PROTAGONISM OF EACH ELEMENT AND PLACE IT IN A QUADRANT

HOW DO I APPLY THE RULE OF THIRDS TO MY PHOTOGRAPHY?

Composition and lighting as tools to achieve an optimal image








ANOTHER TRICK TO HIGHLIGHT AN ITEM WILL BE TO OPEN OR CLOSE THE DIAPHRAGM

TO ACHIEVE THIS YOU MUST LOWER THE F VALUE AND INCREASE THE FOCAL LENGTH



Activity

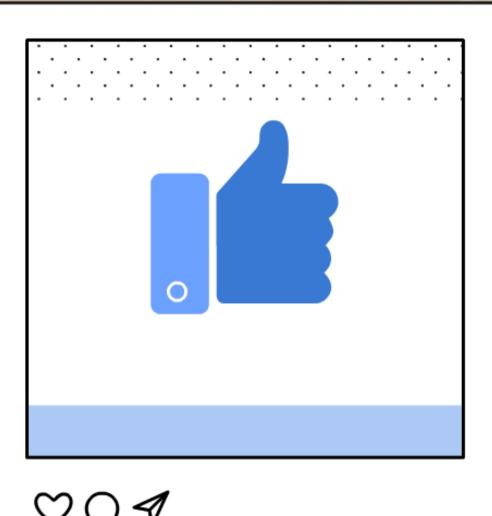
Composition as a necessity:


Analyze the concepts of photographic composition and apply them in the production and post-production of the photographs taken of the heritage element. The students will be able to identify and improve the order of the elements to guarantee the correct transmission of the information.





Correctly locating the heritage elements in your image will help you highlight their values!







Creativity + Innovation & Technology





