Module II. Technical

Animation Course


Topic 4.Pre-production, production and postproduction of an animated short film






Co-funded by the Erasmus+ Programme of the European Union









We design all the characters and the universe where they are built so that the story has a clear narrative power and a fictional pact that works, both for the creator and the viewer. It is proposed to animate a scene of the same, to understand the complete visual aesthetics

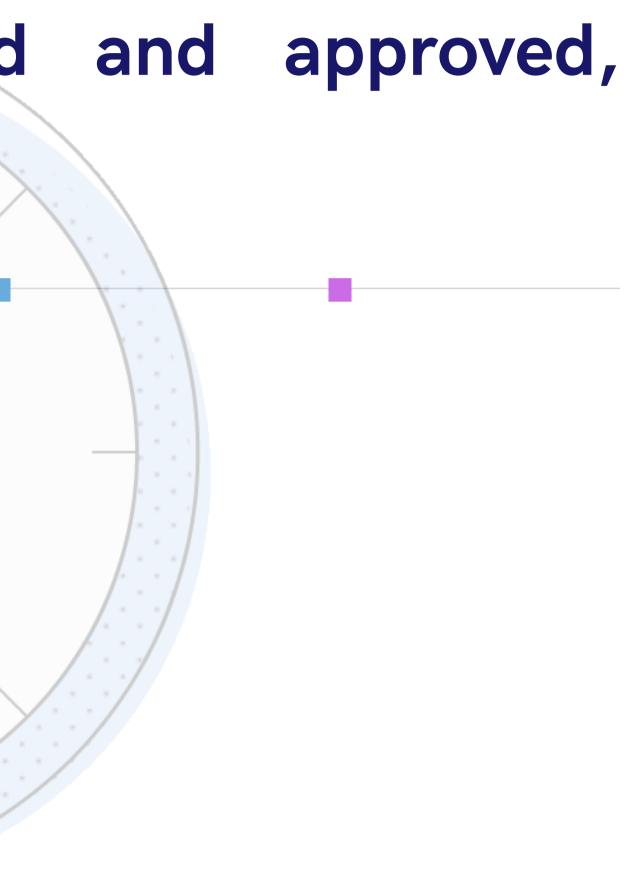


Once the topic is completed and approved, learners will be able to:

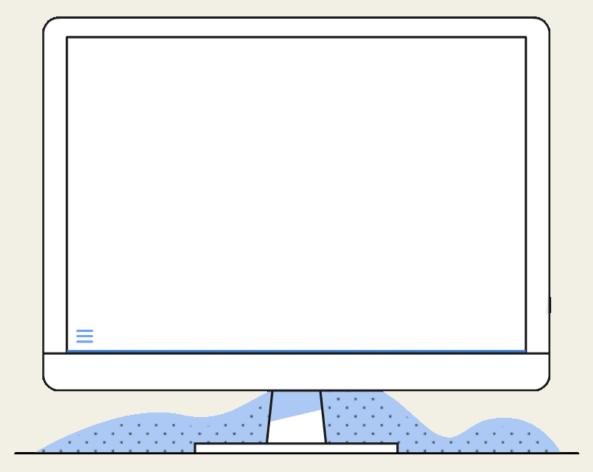
1

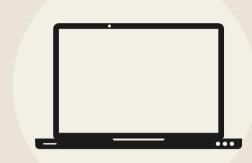
Understand the importance of animation for humanity from the creative and physical ambits. Understand the physical effect that light has to generate movement in our human eyes.

2



Learning by doing.









PC or smartphone

Illustration and text softwares

Pen and paper




CREATE A DESIGN SHEET WHERE THE APPEARANCE, MOVEMENTS AND PERSONALITY OF MY CHARACTER ARE UNDERSTOOD.


Characters must be congruent with it, with the movements and the technique to be used to create a correct universe with which the viewer can be convinced, feel truthful and make a fictional pact with.







CREATE A DESIGN SHEET WHERE THE APPEARANCE, MOVEMENTS AND PERSONALITY OF MY CHARACTER ARE UNDERSTOOD.




Activity

Make design sheets for all the characters, specify their movement and animate a small scene.





Understand the importance of the characters and their creation, how they must come together among themselves to generate clear narratives.





Creativity + Innovation & Technology





