Module II. Technical

Animation Course

Topic 1. History and legacy of animation


Activity T1.L2.2. StopMotion practice











This topic...

In this lesson we will see the advancement of animation through time,

how animators used to create animations with the means they possessed,

explaining photography and tape in order to understand how the same beginnings

can now be detected through the simplest techniques.

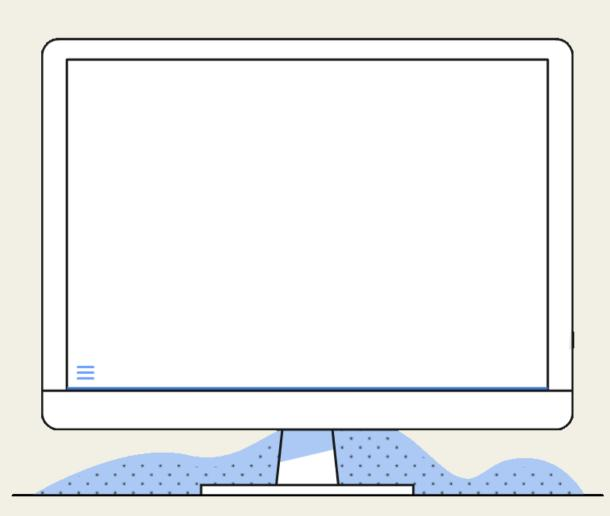
Once the topic is completed and approved, learners will be able to:

1 2

Understand the importance of animation for humanity from the creative and physical ambits.


Understand the physical effect that light has to generate movement in our human eyes.

Learning by doing



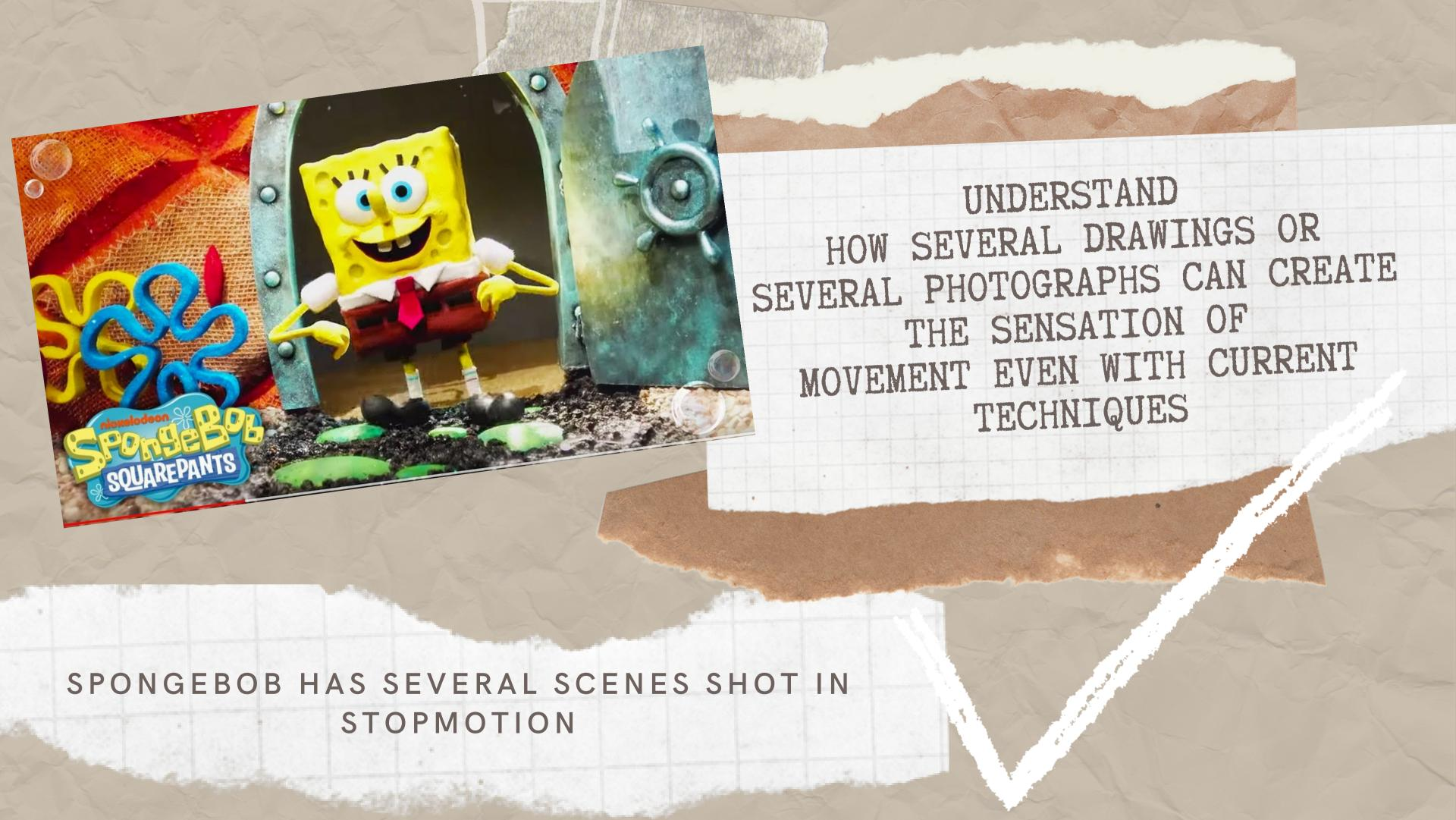


Smartphone







An object



Understand how several drawings or several photographs can create the sensation of movement even with current techniques







Activity

Students will make a short animation with the StopMotionStudio application to understand traditional animation in digital.





















































With Stop motion studio we can understand that photographs with correct spacing in time can generate movements, which can generate animated content.

