## Module I. Heritage and Intellectual Property

### **Cultural Heritage Course**

**Topic 1. What is Cultural and Natural Heritage?** 

#### Activity T1.L1.1. Workshop: Definition of Cultural and Natural Heritage

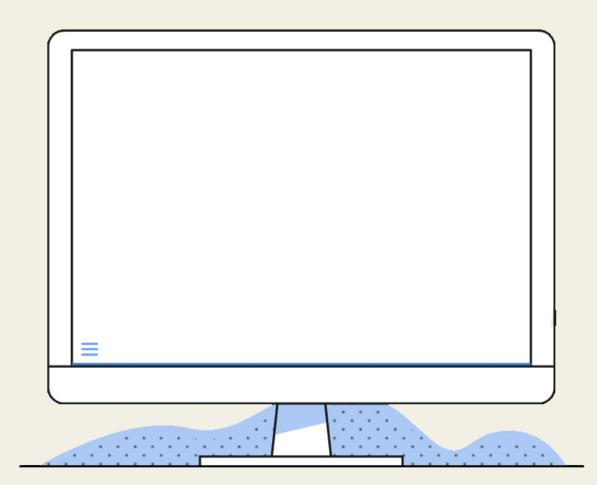


Co-funded by the Erasmus+ Programme of the European Union





# Definition of Cultural and Natural Heritage



2

3

# What is Cultural Heritage?

# What is Natural Heritage?


Which are the types of Cultural and Natural Heritage?

THROUGHOUT THIS ACTIVITY, WE WILL LEARN ABOUT HOW CULTURAL AND NATURAL HERITAGE ARE DIRECTLY LINKED TO OUR IDENTITY, SINCE IT HELPS US UNDERSTAND WHERE DO WE COME FROM AND HELP US KNOW WHERE DO WE WANT TO GO.

THIS IS WHY IT IS IMPORTANT TO FAMILIARIZE OURSELVES WITH ALL THE CONCEPTS RELATED TO HERITAGE. To begin with the activity, learners will watch a video.

Once they watch the video, the following step is to make a list of keywords related to the concepts of Cultural and Natural Heritage and their characteristics.










# THE LAST STEP OF THE ACTIVITY, IS TO BUILD CREATIVE, SIMPLE AND FUN ACTIVITIES TO BE DEVELOPED BY THE STUDENTS.



### Upon the completion of this topic, learners will be able to...







 Identify the concepts of Cultural and Natural Heritage.


- Identify the types of Cultural and Natural Heritage.

- Recognize the UNESCO framework for Cultural Heritage By doing this activity, teachers will give the students the basic tools to learn the concepts related to Cultural and Natural Heritage and their importance in preserving the future of the coming generations.











#### Creativity + Innovation & Technology



